## **SUPERHINGE**

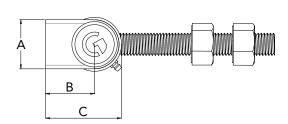


- G One pair of the M16 superhinges is suitable for gates up to 150kg and the M30 version can take gates up to 900kg
- Tested to 500'000 openings with no wear this is equivalent of 50 years at an average of 25 openings a day!
- G Low friction, which makes it ideal for use with automatic gates.

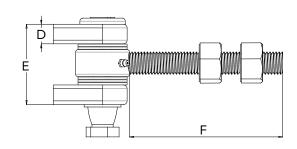
## **PRODUCT DETAILS**

Product code:	Thread size:	A	B	С	D	E	F
SH16 SH20 SH25 SH30	M16 M20 M24 M30		40mm 40mm	62mm 69mm	16mm 20mm	66mm 80mm	100mm 125mm 150mm 200mm

Up to 150kg gates - SH16 in pair (2 hinges) Up to 300kg gates - SH20 in pair (2 hinges) Up to 450kg gates - SH25 in pair (2 hinges) Up to 900kg gates - SH30 in pair (2 hinges)








## **INSTALLATION**

- Disassemble the two self colour lugs from the hinge and weld in position to the gate post.
- 2. Drill a hole through the gate frame to suit the thread size.
- 3. Once the gate has been galvanised or painted, assemble the hinge and use the 2 nuts to adjust the position of the gate.
- 4. MAINTENANCE Lubricate during fitting and once every 6 months to ensure maximum product life.





## **GATEMASTER**

VISIT GATEMASTERLOCKS.COM FOR MORE INFORMATION

